


absolutely

WD Line-up of 2.5" Solid State Hybrid Drive





The Power of Speed

WD 2.5" 9.5mm SSHD

At-A-Glance

Brand WD Black

Category SSHD

Form factor 2.5" 9.5mm

Product name ML500Mh-1 3Gbs

Model number WD10J13T-22C9UTx

Basic Specifications

Capacity 1TB

NAND size 24GB

Connector Legacy SATA

Weight 115 g

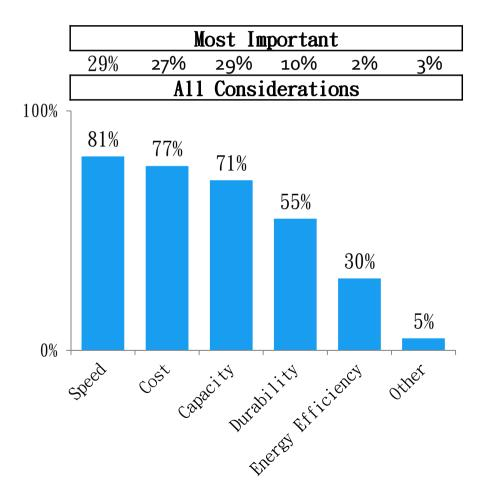


What Storage Attributes Do Consumers Want?

WD Survey Says...

- Interviews were conducted between 12/26/2012 and 12/28/2012
- 600 nationwide interviews were conducted online using an e-panel
- Respondents were men and women (18+) who had either:
 - Purchased a laptop, netbook or Ultrabook in the past 2 years, or
 - Planned to purchase one in the next year

Speed, Cost and Capacity







WD SSHD Provides What Customers Want

Capacity







Speed





SSHD Offers The Best of Both Worlds

- NAND flash and hard disk drives are complementary technologies
- Marketing dual drive configuration to consumers is difficult
 - Retailer has to explain both the HDD capacity and the NAND capacity. Users "think" the SSD is not big enough
- SSHD eliminates consumer confusion

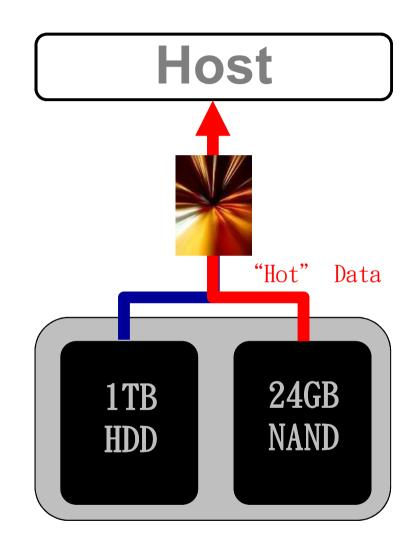




Performance Boost With WD SSHD

WB Boost Technology

- WD Boost technology monitors and analyzes user's data usage pattern
- Frequently accessed ("hot") data will be cached on the NAND
- Drive performance will be boosted when data is being serviced from the NAND
- The net result user experiences blazing fast response







Thank You

